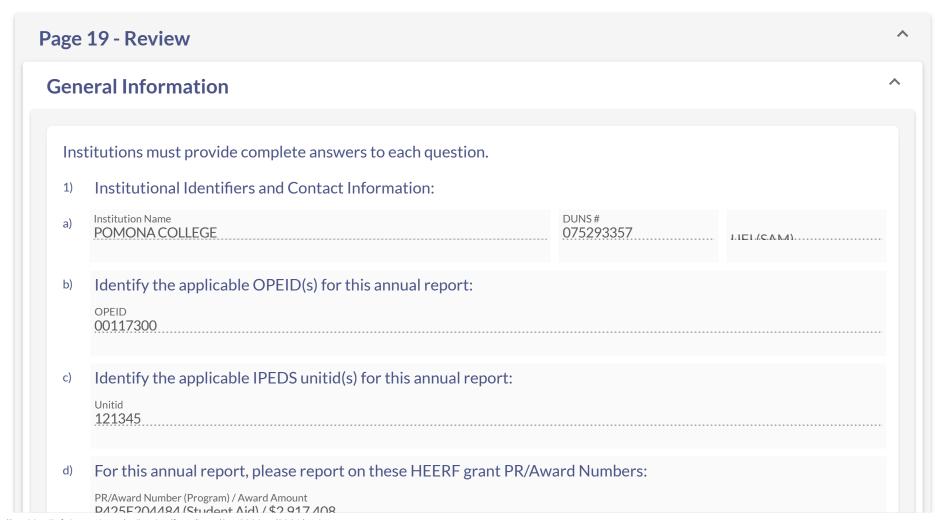


ESF / ESF Reporting / HEER - 075293357 - Year Two - Page 19 - Review

HEER

Recipient Reporting Data Collection - Year Two

Submitted: mary_lou.woods@pomona.edu - 3/16/2023, 2:26:09 PM



Submitted

PRAWHONIANDER PHONE THOU A MINISTRATION | PROJECT | PROJ

Websites

^

- 3) Reporting on institution websites:
- a) HEERF quarterly reporting webpage URL:

Quarterly Reporting URL

https://www.pomona.edu/covid-19/federal-funding/heerf-reports-disclosures

b) Student Portion Reporting: Provide all active website URLs posted by your campus, or by the institution on behalf of your campus(es), as required by the public posting requirement from the May 13, 2021 notice in the Federal Register for the student portion including any active URLs that provide archived information.

Student Portion URL

https://www.pomona.edu/covid-19/federal-funding/heerf-reports-disclosures

See https://www.federalregister.gov/d/2021-10196.

Institutional Portion, (a)(1), (a)(2), and (a)(3) reporting: Provide all active website URLs posted by your campus, or by the institution on behalf of your campus(es), as required by the Quarterly Public Reporting Form for (HEERF I, II, III) (a)(1), (a)(2), and (a)(3) Institutional Portion including any active URLs that provide archived information.

Institutional Portion URL

https://www.pomona.edu/sites/default/files/heerf-quarterly-budget-and-expenditure-report-pomona-college-063021.pdf

 $Institutional \ Portion \ URL \\ https://www.pomona.edu/sites/default/files/heerf-quarterly-budget-and-expenditure-report-pomona-college-093021.pdf$

Institutional Portion URL https://www.pomona.edu/sites/default/files/00117300_HEERF_Q42021_01102022.pdf

See https://www2.ed.gov/about/offices/list/ope/heerfreporting.html.

How Aid Helped

^

- 4) How has HEERF helped your institution and your students?
- a) HEERF enabled my institution to continue offering planned programs (i.e., programs of study listed in our course catalog) that were at risk of discontinuation due to pandemic-related factors



b) HEERF enabled my institution to keep student net prices similar to pre-pandemic levels



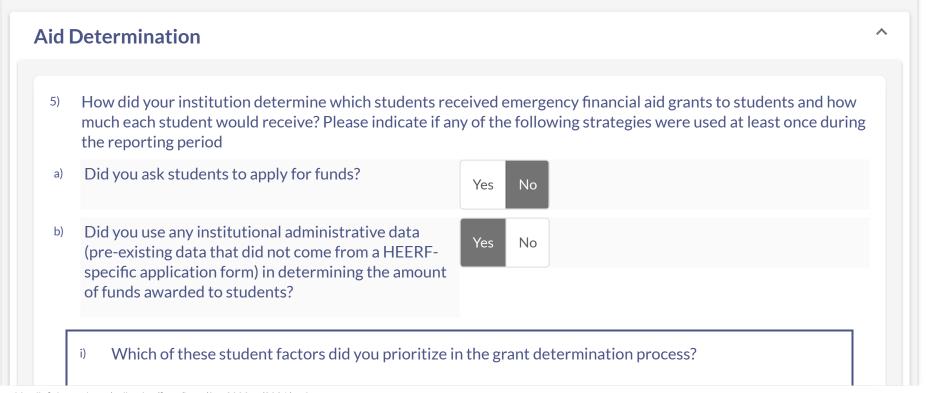
Net price refers to costs covered by students and their families and is calculated by adding tuition, fees, books, supplies, and living costs and subtracting grant and/or scholarship aid (e.g., Pell grants, school-based grants, merit scholarships)

HEERF enabled my institution to keep students enrolled by providing them with electronic devices and Internet access

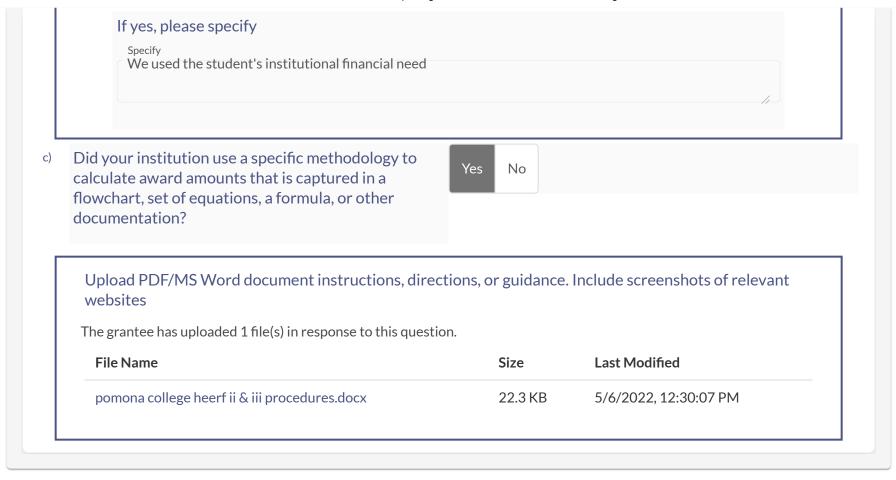


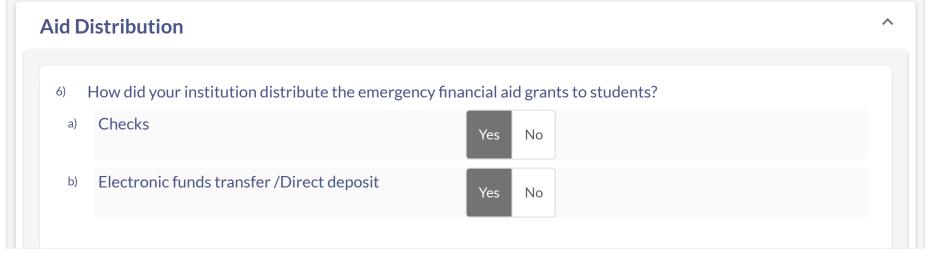
d) HEERF enabled my institution to keep students enrolled who were at risk of dropping out due to pandemicrelated factors by providing direct financial support to students

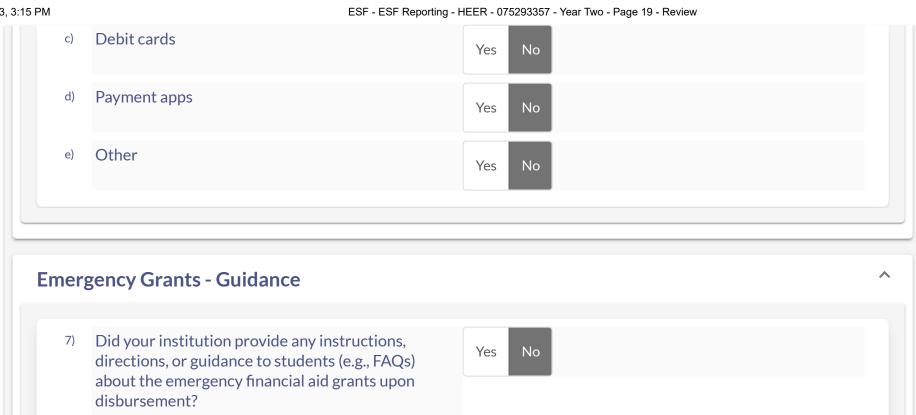




1)		rollment intensity (i.e., full-time/part-time tus, number of credits the student is taking, .)	Yes	No
2)	Loc	cation (i.e., branch campus)	Yes	No
3)	Pel	l Grant eligibility	Yes	No
4)	FAI	SA data elements	Yes	No
а) \	Which FAFSA data elements did you use?		
	i)	FAFSA Family Income	Yes	No
	ii)	Estimated Family Contribution	Yes	No
	iii)	Independent/Dependent status	Yes	No
5)	On	-campus/distance education status	Yes	No
6)	On-campus/off-campus living arrangements		Yes	No
7)	Academic level		Yes	No
8)	Oth	ner	Yes	No







Emergency Grants - Counts, Student, and Institution Funds

What percentage of students received emergency grants and how much did students receive in emergency grants by fund type and student type?

Note: Institutions must provide complete answers to each question.

Complete the following table:

When IPEDS definitions apply (categories labeled with "(IPEDS categories)" in the form), use the same category for each student that is used to report to IPEDS. For the second and third annual HEERF reports (reporting on calendar years 2021 and 2022 in early 2022 and early 2023 respectively), if a student is not reported to IPEDS, for example because they are not enrolled for credit in courses that could lead to an award, then report that student under "Students not categorized in IPEDS." In the fourth, and fifth annual HEERF reports "Students not categorized in IPEDS" will no longer be an option in the form and

institutions will need to track all of their students (regardless of if they would be included in IPEDS enrollment counts) and categorize them using the IPEDS

Emergency Financial Aid Grants Awarded to Students: Report only disbursements related to Emergency Financial Aid Grants including using those grants to satisfy outstanding accounts. Any disbursements unrelated to Emergency Financial Aid Grants should not be included in the reported expenditures

	Undergraduate ₆ full-time ₇ Pell grant recipients ₈	Undergraduate ₆ full-time ₇ Non- Pell grant recipients ₉	Undergraduate ₆ part-time Pell grant recipients	Undergraduate ₆ part-time Non- Pell grant recipients	Graduate full-time recipients	Graduate part-time recipients	Total
Number of Students How many students were enrolled? (unduplicated count for the reporting period)	Number	Number	Number	Number	Number	Number	Total
	429	1,640	O	30	O	O	2,099
Number of HEERF Student Recipients - Emergency Grants to Students (unduplicated) How many students received HEERF emergency financial aid grants?	Number	Number	Number	Number	Number	Number	Total
	429	883	O	12	O	O	1,324

	Undergraduate ₆ full-time ₇ Pell grant recipients ₈	Undergraduate ₆ full-time ₇ Non- Pell grant recipients ₉	Undergraduate ₆ part-time Pell grant recipients	Undergraduate ₆ part-time Non- Pell grant recipients	Graduate full-time recipients	Graduate part-time recipients	Total
(unduplicated across all HEERF sections)							
HEERF (a)(1) Student Aid Portion Amount Disbursed What was the amount	Amount \$ 1,005,822.00	Amount \$ 1,250,206.00	Amount \$ 0.00	Amount \$ 6,800.00	Amount \$ 0.00	Amount \$0.00	Total \$2,262,
disbursed directly to students as Emergency Financial Aid Grants?	<u> </u>	<u> </u>		\$0,000.00	<i>9</i> .000	***************************************	******
HEERF (a)(1) Student Aid Portion Amount Disbursed What was the amount of Emergency Financial Aid Grants applied to satisfy student's	Amount \$ 0.00	Amount \$ 0.00	Amount \$ 0.00	Amount \$ 0.00	Amount \$ 0.00	Amount \$0.00	Total \$0.00

	Undergraduate ₆ full-time ₇ Pell grant recipients ₈	Undergraduate ₆ full-time ₇ Non- Pell grant recipients ₉	Undergraduate ₆ part-time Pell grant recipients	Undergraduate ₆ part-time Non- Pell grant recipients	Graduate full-time recipients	Graduate part-time recipients	Total
outstanding account balance upon receiving affirmative written consent from students to do so? If funds were not used for this purpose, report \$0. Include only amounts that benefited students who directly received Emergency Financial Aid Grants.							
HEERF (a)(1) Institutional Portion Amount Disbursed What was the amount	Amount \$21,628.00	Amount \$ 46,750.00	Amount \$ 0.00	Amount \$ 500.00	Amount \$ 0.00	Amount \$ 0.00	Total \$68,87

	Undergraduate ₆ full-time ₇ Pell grant recipients ₈	Undergraduate ₆ full-time ₇ Non- Pell grant recipients ₉	Undergraduate ₆ part-time Pell grant recipients	Undergraduate ₆ part-time Non- Pell grant recipients	Graduate full-time recipients	Graduate part-time recipients	Total
disbursed directly to students as Emergency Financial Aid Grants?							
HEERF (a)(1) Institutional Portion Amount Disbursed What was the amount of Emergency Financial Aid Grants applied to satisfy student's outstanding account balances? If funds were not used for this purpose, report \$0. Include only amounts that benefited students who directly received	Amount \$0.00	Amount \$ 0.00	Amount \$0.00	Amount \$0.00	Amount \$0.00	Amount \$ 0.00	Total \$0.00

	Undergraduate ₆ full-time ₇ Pell grant recipients ₈	Undergraduate ₆ full-time ₇ Non- Pell grant recipients ₉	Undergraduate ₆ part-time Pell grant recipients	Undergraduate ₆ part-time Non- Pell grant recipients	Graduate full-time recipients	Graduate part-time recipients	Total
Emergency							
Financial Aid							
Grants.							

⁶For students in both undergraduate and graduate categories, classify as a graduate student.

Emergency Grants - (a)(2), (a)(3), and (a)(4) Funds

Your institution did not receive an award from these programs.

Emergency Grants - Min/Max, Calculated Totals, and Averages

8) What percentage of students received emergency grants and how much did students receive in emergency grants by fund type and student type?

Note: Institutions must provide complete answers to each question.

a) Complete the following table:

When IPEDS definitions apply (categories labeled with "(IPEDS categories)" in the form), use the same category for each student that is used to report to IPEDS. For the second and third annual HEERF reports (reporting on calendar years 2021 and 2022 in early 2022 and early 2023 respectively), if a student is not reported to IPEDS, for example because they are not enrolled for credit in courses that could lead to an award, then report that student under "Students"

⁷For students who had multiple enrollment intensities, classify as full-time.

⁸Designate the student as a Pell grant recipient if the student was a Pell grant recipient at any time within the applicable reporting period.

⁹Includes non-FAFSA filers.

not categorized in IPEDS." In the third, fourth, and fifth annual HEERF reports "Students not categorized in IPEDS" will no longer be an option in the form and institutions will need to track all of their students (regardless of if they would be included in IPEDS enrollment counts) and categorize them using the IPEDS classification methodology

Emergency Financial Aid Grants Awarded to Students: Report only disbursements related to Emergency Financial Aid Grants including using those grants to satisfy outstanding accounts. Any disbursements unrelated to Emergency Financial Aid Grants should not be included in the reported expenditures

	Undergraduate ₆ full-time ₇ Pell grant recipients ₈	Undergraduate ₆ full-time ₇ Non- Pell grant recipients ₉	Undergraduate ₆ part-time Pell grant recipients	Undergraduate ₆ part-time Non- Pell grant recipients	Graduate full-time recipients	Graduate part-time recipients	Total
Minimum and maximum award Minimum (nonzero amount) combined (combined across HEERF funds) amount awarded to any one student who received any HEERF funds.	Amount \$ 400.00	Amount \$ 250.00	Amount \$0.00	Amount \$ 250.00	Amount \$0.00	Amount \$ 0.00	Overall \$250.00
Minimum and maximum award Maximum combined (combined across HEERF funds) amount awarded to any one student	Amount \$ 3,254.00	Amount \$3,254.00	Amount \$ 0.00	Amount \$ 850.00	Amount \$0.00	Amount \$ 0.00	Overall \$3,254.C

	Undergraduate ₆ full-time ₇ Pell grant recipients ₈	Undergraduate ₆ full-time ₇ Non- Pell grant recipients ₉	Undergraduate ₆ part-time Pell grant recipients	Undergraduate ₆ part-time Non- Pell grant recipients	Graduate full-time recipients	Graduate part-time recipients	Total
who received any HEERF funds.							
HEERF Amount of Grants Disbursed What was the amount of grants disbursed to students through all HEERF funds?	Amount \$1,027,450.00	Amount \$1,296,956.00	Amount \$0.00	Amount \$7,300.00	Amount \$0.00	Amount \$0.00	Total \$2,331,7
Average HEERF Amount Awarded Among students who received HEERF emergency financial aid grants, what was the average award amount per student?	Amount \$2,394.99	Amount \$1,468.81	Amount	Amount \$608.33	Amount	Amount	Total \$1,761.1

⁶For students in both undergraduate and graduate categories, classify as a graduate student.

⁷Students that are not considered undergraduate or graduate students, for example, non-credit students.

⁸For students who had multiple enrollment intensities, classify as full-time.

⁹Designate the student as a Pell grant recipient if the student was a Pell grant recipient at any time within the applicable reporting period.

Emergency Grants - Title IV



Note: Institutions must provide complete answers to each question.

Among the students enrolled in your institution, how many were NOT Title IV eligible throughout their enrollment during the reporting period? Enrolled Students Not Eligible

845

Based on the Department's Final Regulations issued on May 14, 2021 (86 FR 26608, available at https://www.federalregister.gov/d/2021-10190), students are not required to be eligible for Title IV student financial aid in order to receive HEERF emergency financial aid grants. Title IV eligibility for this question is based on the number of students for whom the institution has received an Institutional Student Information Record (ISIR) plus the number of students who completed any alternative form developed by the institution. In reporting these data, students should be classified as Title IV eligible if they were determined to be Title IV eligible at any point during the reporting period.

The percentage of students enrolled in your institution who were NOT Title IV eligible throughout their enrollment during the reporting period is

Percentage of Enrolled Students Not Eligible

40.26%

Among students who received emergency financial aid grants, how many were NOT Title IV eligible throughout their enrollment during the reporting period? Students Not Eligible Who Received Grants

The percentage of students who received emergency financial aid grants who were not Title IV eligible throughout their enrollment during the reporting period is

Percentage of Students Not Eligible Who Received Grants 31.42%

Emergency Grants - Race/Ethnicity

^

8) What percentage of students received emergency grants and how much did students receive in emergency grants by fund type and student type?

Note: Institutions must provide complete answers to each question.

d) What number of students were enrolled, what number received emergency grants, and how much grant aid did the students receive by IPEDS race/ethnicity categories?

Race/Ethnicity (IPEDS categories)	Enrolled student count (unduplicated)	Number of students who received at least one Emergency Financial Aid Grant (unduplicated)	What was the total amount of Emergency Financial Aid Grants disbursed to students through all HEERF funds?	Average HEERF Amount Awarded
American Indian or Alaska Native	Count 5	Number 3	Amount \$ 4,900.00	Amount \$1,633.33
Asian	Count 357	Number 240	Amount \$ 394,970.00	Amount \$1,645.71
Black or African American	Count 192	Number 181	Amount \$ 373,918.00	Amount \$2,065.85

Hispanic/Latino	Count 351	Number 302	Amount \$ 601,564.00	Amount \$1,991.93
Native Hawaiian or Other Pacific Islander	Count 10	Number 7	Amount \$ 12,154.00	Amount \$1,736.29
White	Count 697	Number 341	Amount \$499,904.00	Amount \$1,465.99
Two or more races	Count 166	Number 101	Amount \$ 160,294.00	Amount \$1,587.07
Race/ethnicity unknown	Count 79	Number 45	Amount \$ 65,624.00	Amount \$1,458.31
Nonresident alien	Count 242	Number 104	Amount \$ 149,500.00	Amount \$1,437.50
Students not categorized in IPEDS	Count 0	Number 296	Amount \$ 94,386.00	Amount \$318.87

Emergency Grants - Gender and Age

What percentage of students received emergency grants and how much did students receive in emergency grants by fund type and student type?

Note: Institutions must provide complete answers to each question.

e) What number of students were enrolled, what number received emergency grants, and how much grant aid did the students receive by IPEDS gender categories?

Gender/Age (IPEDS categories)	Enrolled student count (unduplicated)	Number of students who received at least one Emergency Financial Aid Grant (unduplicated)	What was the total amount of grants disbursed to students through all HEERF funds?	Average HEERF Amount Awarded
Men	Count 961	Number 608	Amount \$ 1,033,486.00	Amount \$1,699.81
Women	Count 1,138	Number 716	Amount \$ 1,229,342.00	Amount \$1,716.96
Students not categorized in IPEDS	Count O	Number 296	Amount \$ 94,386.00	Amount \$318.87

f) What number of students were enrolled, what number received emergency grants and how much grant aid did the students receive by IPEDS age categories?

Institutions should follow IPEDS Fall enrollment guidelines (https://nces.ed.gov/ipeds/use-the-data/survey-components/8/fall-enrollment) for when to capture a student's age. For example, institutions operating on a traditional academic year calendar (semester, trimester, quarter, or 4-1-4) report Fall enrollment as of the institution's official fall reporting date or October 15. Institutions operating on a calendar that differs by program or that enrolls students on a continuous basis (referred to as program reporters) report Fall enrollment as students enrolled any time during the period August 1 and October 31.

Ages 25 and older	Count 15	Number 13	Amount \$ 24,528.00	Amount \$1,886.77
Ages 24 and younger	Count 2,084	Number 1,311	Amount \$ 2,238,300.00	Amount \$1,707.32

Age not available in administrative records (e.g., IPEDS, FAFSA, etc.)

Count 0

Number 296 Amount \$ 94,386.00

Amount \$318.87

Institutional Expenditures



- a) Has your institution designated HEERF program funds for a specific purpose or budget objective in future calendar years (for example, operation and maintenance of plant, academic programs, residential programs, future institutional aid)?
- 1) If no, are HEERF program funds being reserved for use as needed?



Yes

No

i) If no HEERF program funds are being reserved, please explain your institution's approach:

The funds have been fully expended and institutional resources will be used for future expenses

b) Provide the total amount of HEERF funds expended during the reporting period on each of the following categories:

Providing additional Emergency Financial Aid Grants to students.

Amount in (a)(1) institutional dollars \$68,878.00

Amount in (a)(2) dollars, if applicable \bigcirc

Amount in (a)(3) dollars, if applicable \$0.00

Explanatory Notes none		
		g account balances for costs such as
debt forgiveness, room, board, t	uition, or fees.	
Amount in (a)(1) institutional dollars \$0.00	Amount in (a)(2) dollars, if applicable \$0.00	Amount in (a)(3) dollars, if applicable \$0.00
Explanatory Notes none		
Indirect cost recovery/facilities	and administrative costs charged o	n the grants.
ŕ	_	_
Amount in (a)(1) institutional dollars \$ 0.00	Amount in (a)(2) dollars, if applicable \$ 0.00	Amount in (a)(3) dollars, if applicable \$ 0.00
Explanatory Notes none		
Horic		
Covering the cost of providing a covering the added cost of technology		tudents, such as laptops or tablets, or
Amount in (a)(1) institutional dollars \$ 0.00	Amount in (a)(2) dollars, if applicable \$ 0.00	Amount in (a)(3) dollars, if applicable \$0.00
Explanatory Notes		
none		
		11

Providing or subsidizing the costs of high-speed internet to students or faculty to transition to an online environment.

Amount in (a)(1) institutional dollars \$ 0.00	Amount in (a)(2) dollars, if applicable \$ 0.00	Amount in (a)(3) dollars, if applicable \$ 0.00
Explanatory Notes none		

Subsidizing off-campus housing costs due to dormitory closures or decisions to limit housing to one student per room; subsidizing housing costs to reduce housing density; paying for hotels or other off-campus housing for students who need to be isolated; paying travel expenses for students who need to leave campus early due to coronavirus infections or campus interruptions.

Amount in (a)(1) institutional dollars $$0.00$	Amount in (a)(2) dollars, if applicable \$ 0.00	Amount in (a)(3) dollars, if applicable \$ 0.00
Explanatory Notes		
none		
		//-

Subsidizing food service to reduce density in eating facilities, to provide pre-packaged meals, or to add hours to food service operations to accommodate social distancing.

Amount in (a)(1) institutional dollars \$0.00	Amount in (a)(2) dollars, if applicable \$ 0.00	Amount in (a)(3) dollars, if applicable \$0.00
Explanatory Notes none		
		//

Costs related to operating additional class sections to enable social distancing, such as those for hiring more instructors and increasing campus hours of operations.

	Lot - Lot reporting - TILLIN - 07 0200007 - Teal	WO - 1 age 13 - Neview
Amount in (a)(1) institutional dollars \$ 0.00	Amount in (a)(2) dollars, if applicable \$0.00	Amount in (a)(3) dollars, if applicable \$0.00
Explanatory Notes none		//
	ting and cleaning of dorms and other campus facilit onnel to increase the frequency of cleaning, the reco	
Amount in (a)(1) institutional dollars \$ 0.00	Amount in (a)(2) dollars, if applicable \$ 0.00	Amount in (a)(3) dollars, if applicable \$ 0.00
Explanatory Notes none		

Purchasing, leasing, or renting additional instructional equipment and supplies (such as laboratory equipment or computers) to reduce the number of students sharing equipment or supplies during a single class period and to provide time for disinfection between uses.

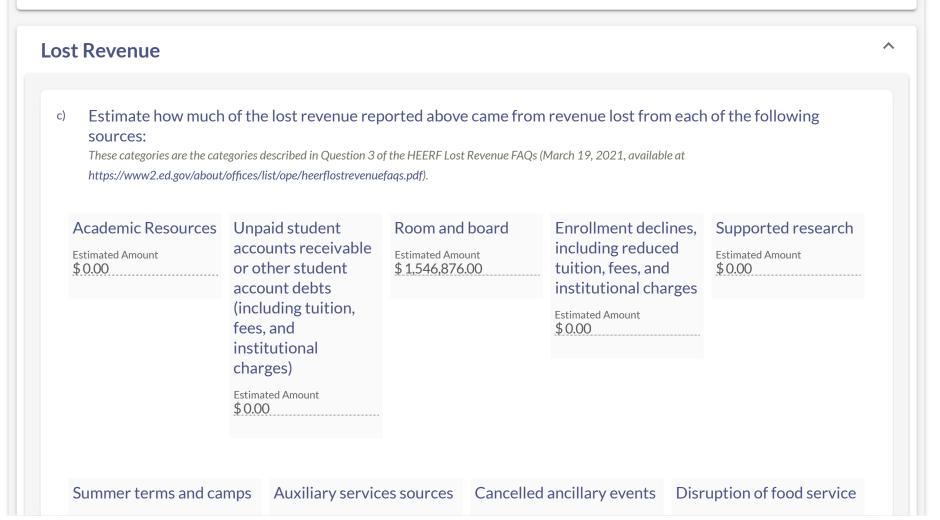
Amount in (a)(1) institutional dollars \$0.00	Amount in (a)(2) dollars, if applicable \$0.00	Amount in (a)(3) dollars, if applicable \$0.00
Explanatory Notes none		//

Purchasing faculty and staff training in online instruction; or paying additional funds to staff who are providing training in addition to their regular job responsibilities.

Amount in (a)(1) institutional dollars \$0.00	Amount in (a)(2) dollars, if applicable \$0.00	Amount in (a)(3) dollars, if applicable \$0.00
Explanatory Notes none		
	tional equipment or software to ena ktending open networks to parking I	
Amount in (a)(1) institutional dollars \$ 0.00	Amount in (a)(2) dollars, if applicable \$ 0.00	Amount in (a)(3) dollars, if applicable \$ 0.00
Explanatory Notes none		4
Implementing evidence-based prachealth guidelines. Including funding to cover the cost of vaccine distr	tices to monitor and suppress coror	navirus in accordance with public
Amount in (a)(1) institutional dollars \$274,402.00	Amount in (a)(2) dollars, if applicable \$ 0.00	Amount in (a)(3) dollars, if applicable \$ 0.00
Explanatory Notes COVID 19 testing expenses		_/_
adjustment due to the recent unem	ncial aid applicants about the opport aployment of a family member or ind a 479A of the Higher Education Act	ependent student, or other
Amount in (a)(1) institutional dollars \$ 2,400.00	Amount in (a)(2) dollars, if applicable \$0.00	Amount in (a)(3) dollars, if applicable \$0.00

Explanatory Notes none		
Horic		
		11
Replacing lost revenue from all sou Please see the Department's HEERF Lost Revenue estimate of lost revenue.	urces. e FAQs (March 19, 2021) for more information rego	arding what may be appropriately included in an
Amount in (a)(1) institutional dollars \$ 1,546,876.00	Amount in (a)(2) dollars, if applicable \$ 0.00	Amount in (a)(3) dollars, if applicable \$ 0.00
Explanatory Notes Partial reimbursement for lost room a	and be a said assessed	
Partial reimbursement for lost room a	ind board revenue	
Other Uses of (a)(1) Institutional P	ortion funds.	
Amount in (a)(1) institutional dollars \$0.00		
Explanatory Notes		
none		
		//
Other uses of (a)(2) or (a)(3) funds,	if applicable.	
	Amount in (a)(2) dollars, if applicable \$ 0.00	Amount in (a)(3) dollars, if applicable \$0.00
Explanatory Notes		
none		

Annual Institutional Expenditures for each Program Amount in (a)(1) institutional dollars \$1,892,556.00 Amount in (a)(2) dollars, if applicable \$0.00 Total of Institutional Annual Expenditures Amount in all institutional dollars \$1,892,556.00



Estimated Amount \$ 0.00	Estimated Amount \$ 0.00	Estimated Amount \$ 0.00	Estimated Amount \$ 0.00
Dormitory services Estimated Amount \$0.00	Childcare services Estimated Amount \$ 0.00	Use of facilities or venues, including external events such as weddings, receptions, or conferences (other than facilities associated with sectarian instruction or religious worship) Estimated Amount \$0.00	Bookstore revenue Estimated Amount \$ 0.00
Parking revenue Estimated Amount \$ 0.00	Lease revenue Estimated Amount \$ 0.00	Royalties Estimated Amount \$ 0.00	Other operating revenue Estimated Amount \$0.00
\$0.00	\$ 0.00	<u> </u>	\$0.00
Total (a)(1) lost revenue funds	Total (a)(2) lost revenue funds	Total (a)(3) lost revenue funds	TOTAL LOST REVENUE HEERF
\$ 1,546,876.00	\$ 0.00	\$0.00	\$1,546,876.00
			Estimated amounts need to sum to amounts reported in 9a

Briefly describe the "other operating revenue" reported above:

Brief description

Enrollment - Academic

10) Provide the unduplicated count of students who were enrolled at least once as a degree/certificate seeking student within the reporting period and their enrollment status at the end reporting period. The three statuses (completed, withdrawn, and still enrolled) need to add up to the total number of students enrolled.

Calendar year 2021: Enrollment status for all degree/certificate seeking students

a) Complete the following table for the applicable reporting period

Number of degree/certificate seeking students

Number of degree/certificate seeking students who completed a program at your institution during the reporting period Number of
degree/certificate
seeking students
who did not
complete during
the reporting
period but were
still enrolled at
your institution
(i.e., last
enrollment
record at the end
of the reporting
period is not a
withdraw record)

Number of degree/certificate seeking students who did not complete and withdrew from your institution (i.e., no completion record during the reporting period and the last enrollment record at the end of the reporting period is a withdraw record)

 \wedge

 \wedge

Academic level UNDERGRADUATE STUDENTS For students in both undergraduate and graduate categories, classify as a graduate student	Number 2,099	Number 361	Number 1,730	Number 8
Academic level GRADUATE STUDENTS For students in both undergraduate and graduate categories, classify as a graduate student	Number 0	Number 0	Number 0	Number 0
Pell grant status (undergraduates only) PELL GRANT RECIPIENTS Designate the student as a Pell grant recipient if the student was a Pell grant recipient at any time within the applicable reporting period	Number 429	Number 78	Number 349	Number 2
Pell grant status (undergraduates only) NON-PELL GRANT RECIPIENTS Designate the student as a Pell grant recipient if the student was a Pell grant recipient at any time within the applicable reporting period	Number 1,670	Number 283	Number 1,381	Number 6
Enrollment intensity PART-TIME For students who had multiple	Number 30	Number 28	Number 1	Number 1

enrollment intensities, classify as full- time				
Enrollment intensity FULL-TIME For students who had multiple enrollment intensities, classify as full- time	Number 2,069	Number 333	Number 1,729	Number 7

Calendar year 2020: Enrollment status for all degree/certificate seeking students

^

b) Complete the following table

This table provides a historical comparison point for the current reporting period and since it is historical information it does not have to be updated on an annual basis. Institutions should submit responses in the early 2022 data collection process. However, if institutions need more time, they can submit responses in the early 2023 data collection process

	Number of degree/certificate seeking students enrolled during the calendar year	Number of degree/certificate seeking students who completed a program at your institution during the calendar year	Number of degree/certificate seeking students who did not complete calendar year but were still enrolled at your institution (i.e., last enrollment record at the end of the calendar year is not a withdraw record)	Number of degree/certificate seeking students who did not complete calendar year and withdrew from your institution (i.e., no completion record and the last enrollment record at the end of the calendar year is a withdraw record)
Academic level UNDERGRADUATE STUDENTS For students in both undergraduate and graduate categories, classify as a graduate student	Number 2,090	Number 403	Number 1,671	Number 16
Academic level GRADUATE STUDENTS For students in both undergraduate and graduate categories, classify as a graduate student	Number 0	Number 0	Number 0	Number 0
Pell grant status (undergraduates only) PELL GRANT RECIPIENTS Designate the student as a Pell grant	Number 462	Number 84	Number 375	Number 3

recipient if the student was a Pell grant recipient at any time within the applicable reporting period				
Pell grant status (undergraduates only) NON-PELL GRANT RECIPIENTS Designate the student as a Pell grant recipient if the student was a Pell grant recipient at any time within the applicable reporting period	Number 1,628	Number 319	Number 1,296	Number 13
Enrollment intensity PART-TIME For students who had multiple enrollment intensities, classify as full- time	Number 22	Number 19	Number 3	Number 0
Enrollment intensity FULL-TIME For students who had multiple enrollment intensities, classify as full- time	Number 2,068	Number 384	Number 1,668	Number 16

Calendar year 2019: Enrollment status for all degree/certificate seeking students

c) Complete the following table

This table provides a historical comparison point for the current reporting period and since it is historical information it does not have to be updated on an annual basis. Institutions should submit responses in the early 2022 data collection process. However, if institutions need more time, they can submit responses in the early 2023 data collection process

	Number of degree/certificate seeking students enrolled during the calendar year	Number of degree/certificate seeking students who completed a program at your institution during the calendar year	Number of degree/certificate seeking students who did not complete calendar year but were still enrolled at your institution (i.e., last enrollment record at the end of the calendar year is not a withdraw record)	Number of degree/certificate seeking students who did not complete calendar year and withdrew from your institution (i.e., no completion record and the last enrollment record at the end of the calendar year is a withdraw record)
Academic level UNDERGRADUATE STUDENTS For students in both undergraduate and graduate categories, classify as a graduate student	Number 2,095	Number 398	Number 1,690	Number 7
Academic level GRADUATE STUDENTS For students in both undergraduate	Number 0	Number O	Number 0	Number O

and graduate categories, classify as a graduate student				
Pell grant status (undergraduates only) PELL GRANT RECIPIENTS Designate the student as a Pell grant recipient if the student was a Pell grant recipient at any time within the applicable reporting period	Number 478	Number 89	Number 387	Number 2
Pell grant status (undergraduates only) NON-PELL GRANT RECIPIENTS Designate the student as a Pell grant recipient if the student was a Pell grant recipient at any time within the applicable reporting period	Number 1,617	Number 309	Number 1,303	Number 5
Enrollment intensity PART-TIME For students who had multiple enrollment intensities, classify as full- time	Number 24	Number 21	Number 1	Number 2
Enrollment intensity FULL-TIME For students who had multiple enrollment intensities, classify as full- time	Number 2,071	Number 377	Number 1,689	Number 5

Enrollment - Race 10) Provide the unduplicated count of students who were enrolled at least once as a degree/certificate seeking student within the reporting period and their enrollment status at the end reporting period. The three statuses (completed, withdrawn, and still enrolled) need to add up to the total number of students enrolled. Calendar year 2021: Enrollment status for all degree/certificate seeking students Complete the following table for the applicable reporting period Number of Number of degree/certificate seeking students degree/certificate seeking students who did not who did not complete and Number of complete during withdrew from degree/certificate the reporting your institution seeking students period but were Number of (i.e., no who completed a degree/certificate completion still enrolled at program at your seeking students record during the your institution institution during (i.e., last reporting period the reporting enrollment and the last period record at the end enrollment of the reporting record at the end of the reporting period is not a withdraw record) period is a withdraw record)

Race/ethnicity (IPEDS categories) AMERICAN INDIAN OR ALASKA NATIVE	Number 5	Number 0	Number 5	Number 0
Race/ethnicity (IPEDS categories) ASIAN	Number 357	Number 59	Number 298	Number O
Race/ethnicity (IPEDS categories) BLACK OR AFRICAN AMERICAN	Number 192	Number 35	Number 155	Number 2
Race/ethnicity (IPEDS categories) HISPANIC/LATINO	Number 351	Number 72	Number 279	Number O
Race/ethnicity (IPEDS categories) NATIVE HAWAIIAN OR OTHER PACIFIC ISLANDER	Number 10	Number 2	Number 8	Number O
Race/ethnicity (IPEDS categories) WHITE	Number 697	Number 107	Number 585	Number 5
Race/ethnicity (IPEDS categories) TWO OR MORE RACES	Number 166	Number 24	Number 142	Number O
Race/ethnicity (IPEDS categories)	Number 79	Number 15	Number 64	Number O

RACE/ETHNICITY UNKNOWN				
Race/ethnicity (IPEDS categories) NONRESIDENT ALIEN	Number 242	Number 47	Number 194	Number 1

Calendar year 2020: Enrollment status for all degree/certificate seeking students

b) Complete the following table

This table provides a historical comparison point for the current reporting period and since it is historical information it does not have to be updated on an annual basis. Institutions should submit responses in the early 2022 data collection process. However, if institutions need more time, they can submit responses in the early 2023 data collection process

Number of degree/certificate seeking students enrolled during the calendar year Number of degree/certificate seeking students who completed a program at your institution during the calendar year

Number of
degree/certificate
seeking students
who did not
complete
calendar year but
were still enrolled
at your
institution (i.e.,
last enrollment
record at the end
of the calendar
year is not a
withdraw record)

Number of degree/certificate seeking students who did not complete calendar year and withdrew from your institution (i.e., no completion record and the last enrollment record at the end of the calendar year is a withdraw record)

Race/ethnicity (IPEDS categories) AMERICAN INDIAN OR ALASKA NATIVE	Number 8	Number 2	Number 5	Number 1
Race/ethnicity (IPEDS categories) ASIAN	Number 358	Number 64	Number 291	Number 3
Race/ethnicity (IPEDS categories) BLACK OR AFRICAN AMERICAN	Number 210	Number 42	Number 165	Number 3
Race/ethnicity (IPEDS categories) HISPANIC/LATINO	Number 356	Number 64	Number 290	Number 2
Race/ethnicity (IPEDS categories) NATIVE HAWAIIAN OR OTHER PACIFIC ISLANDER	Number 6	Number O	Number 6	Number O
Race/ethnicity (IPEDS categories) WHITE	Number 701	Number 148	Number 549	Number 4
Race/ethnicity (IPEDS categories) TWO OR MORE RACES	Number 147	Number 29	Number 118	Number 0
Race/ethnicity (IPEDS categories)	Number 78	Number 13	Number 64	Number 1

RACE/ETHNICITY UNKNOWN Race/ethnicity (IPEDS categories) Number 226 Number 41 Number 183 Number 2 2

Calendar year 2019: Enrollment status for all degree/certificate seeking students

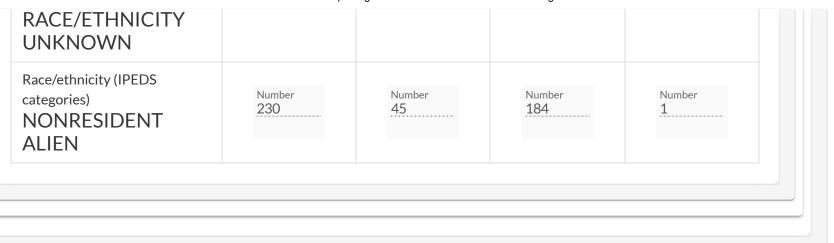
c) Complete the following table

This table provides a historical comparison point for the current reporting period and since it is historical information it does not have to be updated on an annual basis. Institutions should submit responses in the early 2022 data collection process. However, if institutions need more time, they can submit responses in the early 2023 data collection process

degree/certificate seeking students who did not Number of complete Number of degree/certificate calendar year but degree/certificate seeking students were still enrolled seeking students who completed a at your enrolled during program at your institution (i.e., institution during the calendar year last enrollment the calendar year record at the end of the calendar year is not a withdraw record)

Number of Number of degree/certificate seeking students who did not complete calendar year and withdrew from your institution (i.e., no completion record and the last enrollment record at the end of the calendar year is a withdraw record)

Race/ethnicity (IPEDS categories) AMERICAN INDIAN OR ALASKA NATIVE	Number 8	Number O	Number 8	Number 0
Race/ethnicity (IPEDS categories) ASIAN	Number 337	Number 60	Number 277	Number 0
Race/ethnicity (IPEDS categories) BLACK OR AFRICAN AMERICAN	Number 202	Number 37	Number 164	Number 1
Race/ethnicity (IPEDS categories) HISPANIC/LATINO	Number 366	Number 74	Number 290	Number 2
Race/ethnicity (IPEDS categories) NATIVE HAWAIIAN OR OTHER PACIFIC ISLANDER	Number 7	Number 1	Number 6	Number O
Race/ethnicity (IPEDS categories) WHITE	Number 717	Number 131	Number 583	Number 3
Race/ethnicity (IPEDS categories) TWO OR MORE RACES	Number 140	Number 23	Number 117	Number O
Race/ethnicity (IPEDS categories)	Number 88	Number 27	Number 61	Number O



Enrollment - Gender/Age

Provide the unduplicated count of students who were enrolled at least once as a degree/certificate seeking student within the reporting period and their enrollment status at the end reporting period. The three statuses (completed, withdrawn, and still enrolled) need to add up to the total number of students enrolled.

Calendar year 2021: Enrollment status for all degree/certificate seeking students

a) Complete the following table for the applicable reporting period

 \wedge

	Number of degree/certificate seeking students	Number of degree/certificate seeking students who completed a program at your institution during the reporting period	Number of degree/certificate seeking students who did not complete during the reporting period but were still enrolled at your institution (i.e., last enrollment record at the end of the reporting period is not a withdraw record)	Number of degree/certificate seeking students who did not complete and withdrew from your institution (i.e., no completion record during the reporting period and the last enrollment record at the end of the reporting period is a withdraw record)
Gender (IPEDS categories) WOMEN	Number 1,138	Number 189	Number 945	Number 4
Gender (IPEDS categories) MEN	Number 961	Number 172	Number 785	Number 4
Age (IPEDS categories) AGES 25 AND OLDER	Number 15	Number 6	Number 9	Number 0
Age (IPEDS categories) AGES 24 AND YOUNGER	Number 2,084	Number 355	Number 1,721	Number 8
Age (IPEDS categories) AGE NOT	Number 0	Number O	Number O	Number 0

AVAILABLE IN ADMINISTRATIVE RECORDS (E.G., IPEDS, FAFSA, ETC.)

Calendar year 2020: Enrollment status for all degree/certificate seeking students

^

b) Complete the following table

This table provides a historical comparison point for the current reporting period and since it is historical information it does not have to be updated on an annual basis. Institutions should submit responses in the early 2022 data collection process. However, if institutions need more time, they can submit responses in the early 2023 data collection process

				Number of
			Number of	degree/certificate
			degree/certificate	seeking students
			seeking students	who did not
		Number of	who did not	complete
	Number of	degree/certificate	complete	calendar year and
	degree/certificate	seeking students	calendar year but	withdrew from
	seeking students	who completed a	were still enrolled	your institution
	enrolled during	program at your	at your	(i.e., no
	the calendar year	institution during	institution (i.e.,	completion
	tire carefraar year	the calendar year	last enrollment	record and the
		tire carefraar y car	record at the end	last enrollment
			of the calendar	record at the end
			year is not a	of the calendar
			withdraw record)	year is a
				withdraw record)
Candar (IDEDS catagories)				
Gender (IPEDS categories)				
WOMEN				

		operang neer or ozooo	or roal two rago to the	
	Number 1,109	Number 207	Number 899	Number 3
Gender (IPEDS categories) MEN	Number 981	Number 196	Number 772	Number 13
Age (IPEDS categories) AGES 25 AND OLDER	Number 16	Number 5	Number 11	Number 0
Age (IPEDS categories) AGES 24 AND YOUNGER	Number 2,074	Number 398	Number 1,660	Number 16
Age (IPEDS categories) AGE NOT AVAILABLE IN ADMINISTRATIVE RECORDS (E.G., IPEDS, FAFSA, ETC.)	Number O	Number O	Number O	Number O

Calendar year 2019: Enrollment status for all degree/certificate seeking students

c) Complete the following table

This table provides a historical comparison point for the current reporting period and since it is historical information it does not have to be updated on an annual basis. Institutions should submit responses in the early 2022 data collection process. However, if institutions need more time, they can submit responses in the early 2023 data collection process

	Number of degree/certificate seeking students enrolled during the calendar year	Number of degree/certificate seeking students who completed a program at your institution during the calendar year	Number of degree/certificate seeking students who did not complete calendar year but were still enrolled at your institution (i.e., last enrollment record at the end of the calendar year is not a withdraw record)	Number of degree/certificate seeking students who did not complete calendar year and withdrew from your institution (i.e., no completion record and the last enrollment record at the end of the calendar year is a withdraw record)
Gender (IPEDS categories) WOMEN	Number 1,102	Number 201	Number 897	Number 4
Gender (IPEDS categories) MEN	Number 993	Number 197	Number 793	Number 3
Age (IPEDS categories) AGES 25 AND OLDER	Number 16	Number 10	Number 5	Number 1
Age (IPEDS categories) AGES 24 AND YOUNGER	Number 2,079	Number 388	Number 1,685	Number 6
Age (IPEDS categories) AGE NOT AVAILABLE IN	Number 0	Number 0	Number 0	Number 0

ADMINISTRATIVE RECORDS (E.G., IPEDS, FAFSA, ETC.)

FTE Positions

Provide the number of full-time equivalent (FTE) positions as of the listed reporting dates by IPEDS categories. (The number of FTE positions includes all staff regardless of whether the position is funded by Federal, State, local, or other funds—including instructional and non-instructional staff and contractors—and equals the sum of the number of full-time positions plus the full-time equivalent of the number of part-time positions).

Instructional Staff

An occupational category that is comprised of staff who are either: 1) Primarily Instruction or 2) Instruction combined with research and/or public service. The intent of the Instructional Staff category is to include all individuals whose primary occupation includes instruction at the institution.

a) Full-time equivalent (FTE) positions as of November 1, 2018

228

equivalent (FTE)
positions as of
November 1, 2019

236

equivalent (FTE)
positions as of
November 1, 2020

232

d) Full-time equivalent (FTE) positions as of November 1, 2021

245

Non-Instructional Staff

- a) Full-time equivalent (FTE) positions as of November 1, 2018
- b) Full-time equivalent (FTE) positions as of November 1, 2019
- c) Full-time equivalent (FTE) positions as of November 1, 2020
- d) Full-time equivalent (FTE) positions as of November 1, 2021

546 **Accreditor Approval** 12) Did your institution receive approval from your primary accreditor to offer distance education after the start of the national emergency? Did your institution receive temporary approval from Yes No your primary accreditor to offer distance education? Did your institution receive permanent approval from Yes No your primary accreditor to offer distance education? Provide the name of your institution's primary accreditor that provided temporary and/or permanent approval Western Association of Schools and Colleges (WASC) Are you accredited by an agency that does not have Yes No distance education within its scope of recognition and therefore relied on COVID-19 flexibilities to offer distance education?

Website Policies | API Documentation | Glossary | About the Data | Grantee Help | Data Download

ED.gov